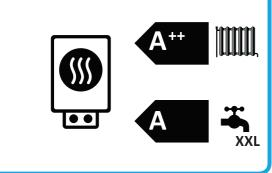


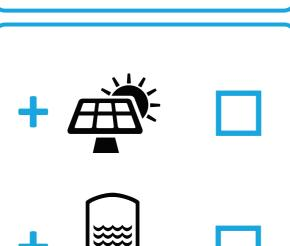


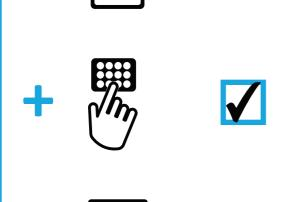
ENERG Y UA EHEPΓИЯ · ενεργεια IE IA



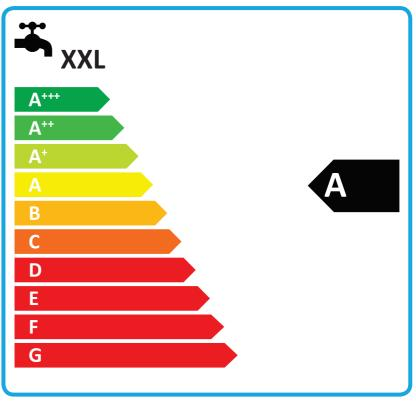
NIBE F1145-8 + VPB300











2015

Supplier's name:	NI	BE	
Model:	NIBE F1145-	8 (+VPB 300)	
Temperature application	35	55	°C
Declared load profile for water heating	X	XL	
Seasonal space heating energy efficiency class, average climate:	A++	A++	
Water heating energy efficiency class, average climate:	,	4	
Rated heat output, average climate:	9	8	kW
Annual energy consumption for space heating, average climate	3797	4433	kWh
Annual electricity consumption for water heating, average climate	19	95	kWh
Seasonal space heating energy efficiency, average climate:	188	141	%
Water heating energy efficiency, average climate:	10	08	%
Sound power level LWA indoors	4	5	dB
Rated heat output, cold climate:	9	8	kW
Rated heat output, warm climate:	9	8	kW
Annual energy consumption for space heating, cold climate	4393	5142	kWh
Annual electricity consumption for water heating, cold climate	1995		kWh
Annual energy consumption for space heating, warm climate	2463	2864	kWh
Annual electricity consumption for water heating, warm climate	1995		kWh
Seasonal space heating energy efficiency, cold climate:	194 145		%
Water heating energy efficiency, cold climate:	10	08	%
Seasonal space heating energy efficiency, warm climate:	187	141	%
Water heating energy efficiency, warm climate:	10	08	%
Sound power level LWA outdoors		-	dB

Data for package fiche

Controller class	V	/ II	
Controler contribution to efficiency	3	,5	%
Seasonal space heating energy efficiency of package, average climate:	191	145	%
Seasonal space heating energy efficiency class for package, average climate:	A+++	A++	%
Seasonal space heating energy efficiency of package, cold climate:	198	149	%
Seasonal space heating energy efficiency of package, warm climate:	191	145	%

Model(s):			NIBE F	1145-8 (+VPB 300)				
Type of heat source/sink:			В	ine-to-water	1			
Low-temperature heat pump:				No		.		
Equipped with supplementary heater:				Yes	♦ 1			H)
Heat pump combination heater:				Yes				
Climate condition:				Average				
Temperature application:		ſ	Medium	temperature (55 °C)				
Applied standards: EN14825 and EN1614	7							
				Seasonal space heating	energy			
Rated heat output	Prated	8,0	kW	efficiency		η_{s}	141	%
Declared capacity for part load at outdoor ten	nnerature Ti			Declared coefficient of perfo	rmance for part l	oad at outdo	or temperatu	re Ti
Ti = -7 °C	Pdh	6,2	kW	Tj = -7 °C	mance joi pare.	COPd	3,28	-
Tj = +2 °C	Pdh	6,9	kW	Tj = +2 °C		COPd	3,81	-
Tj = +7 °C	Pdh	7,2	kW	Tj = +7 °C		COPd	4,13	-
Tj = +12 °C	Pdh	7,6	kW	Tj = +12 °C		COPd	4,41	-
Tj = biv	Pdh	6,4	kW	Tj = biv		COPd	3,44	-
Tj = TOL	Pdh	5,9	kW	Tj = TOL		COPd	3,07	-
Tj = -15 °C (if TOL < -20 °C)	Pdh		kW	Tj = -15 $^{\circ}$ C (if TOL < -20	°C)	COPd		-
Bivalent temperature	T _{biv}	-4,9	°c	Operation limit temper	ature	TOL	-10	°c
Cycling interval capacity for heating	Pcych	-,,-	kW	Cycling interval efficien		COPcyc		<u> </u>
Degradation co-efficient	Cdh	0,99	-	Heating water operating limit WTOL 65		°C		
Power consumption in modes other than activ		0.002	1344	Supplementary heater			134/	
Off mode	P _{OFF}	0,002	kW	Rated heat output		Psup	2,1	kW
Thermostat-off mode	P _{TO}	0,012	kW					
Standby mode	P_{SB}	0,007	kW	Type of energy input			Electric	
Crankcase heater mode	P _{CK}	0,014	kW					
Other items								
Capacity control		fixed		Rated air flow rate, out	doors			m³/h
				Rated water flow rate,	indoor heat			
C	1	45/	-ID				0.64	m3/h

Declared load profile		XXL		Water heating
Daily electricity consumption	Q_{elec}	9,09	kWh	Daily fuel con:
Annual electricity consumption	AEC	1995	kWh	Annual fuel co
	<u> </u>			

 \mathbf{Q}_{HE}

Water heating energy efficiency	η_{wh}	108	%
Daily fuel consumption	Q_{fuel}		kWh
Annual fuel consumption	AFC		GJ

m³/h

m³/h

0,64

1,20

Approved by:

Sound power level, indoors/outdoors

Annual energy consumption

For heat pump combination heater:

Contact details © NIBE Energy Systems - Box 14 - Hannabadsvägen 5 - 28521 Markaryd - Sweder

dB

kWh

exchanger

Rated brine or water flow rate,

outdoor heat exchanger

45/-

4433